

# **IET.tv Quick Start User Guide**

Welcome to the user guide for the IET.tv platform from the Institution of Engineering and Technology (IET). Designed for all of our users; IET Members, occasional visitors, users at institutions or large organisations and their librarian or administrator, this guide covers a range of useful information for the platform. If you cannot find what you are looking for in this guide, or if you are experiencing technical problems, please contact us using the details at the end of this guide.

If you want to subscribe to IET.tv, contact us by email at sales@iet.tv.

#### **Contents**

Getting Started	2
Channels	4
Search Bar	7
Refining Your Search	8
Viewing, Managing and Accessing Content	9
Accessing Related Videos	10
Accessing Related Content	11
Video Production Services	12
Administrator Access	12
Accessing MARC records	13
Access Report Dashboard	13
Usage Report Example	14
User Management	
Viewing IET.tv on a tablet or smartphone	18
Administrator options	
Appendix 1 – channels available	23
Appendix 2 – sample searches	
Contact Details and Technical Support	
About the IFT	



# **Getting Started**

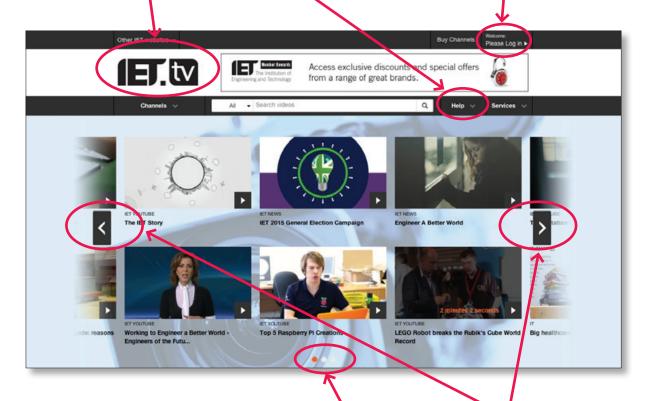
Start IET.tv by visiting <a href="http://tv.theiet.org/">http://tv.theiet.org/</a>. If you are an **administrator**, you can details you should have received when your account was activated by sales support.

Contact sales@iet.tv if you did not receive this information.

If you are **not an administrator,** you will either need institutional access or a user name and password to use IET.tv. In either case, speak to your local administrator.

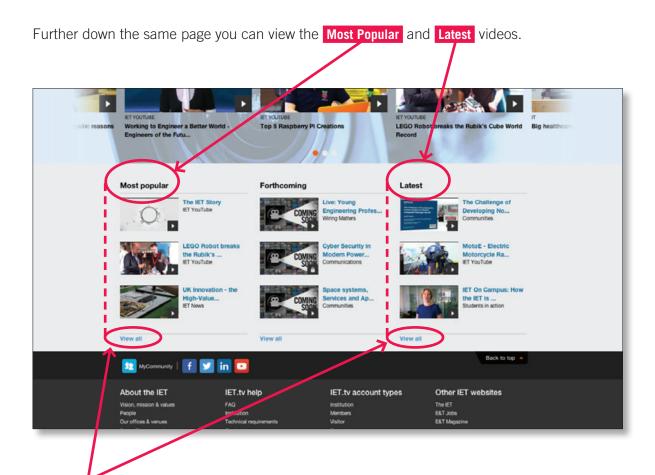
If you need help using IET.tv.at any time, remember to check out the **Help function** 

To get back to this home page, you can use the **IET.tv icon** 



You can browse the featured videos using the **radio buttons** or using the **scroll arrows** to scroll left or right.





The View all links take you to a full listing of either the Most Popular or the Latest videos, depending which one you choose. At this level, these links will select from the whole of IET.tv. Please see the Channels section overleaf to see how to use these links in the context of finding channel content.



On the home page, you will find several features that will help you search, navigate and make the most of the functionality in IET.tv. These include:

**Channels** 

Search bar

**Services** 

We now look at these in turn.

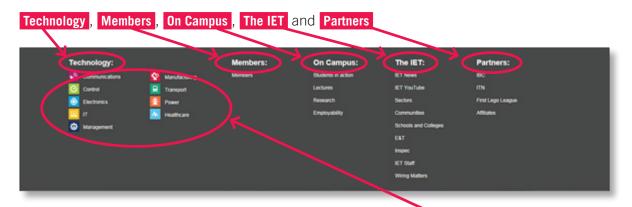
#### **Channels**

Content in IET.tv is organised by subject streams called channels.



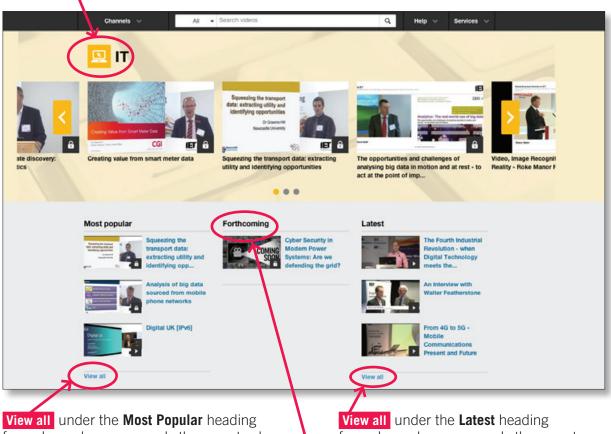


When you select the **Channels** dropdown, you will see the menu below. In this menu, you can view all the channels, which have been arranged into different areas. See **Appendix 1** for more information about these channels.



For example to select videos in a certain topic, click the **Technology channel links.** When you select a channel, you will go to a channel page, which lets you browse using **scroll arrows** and **radio buttons** that behave exactly as on the home page

(see IT Channel Page below).



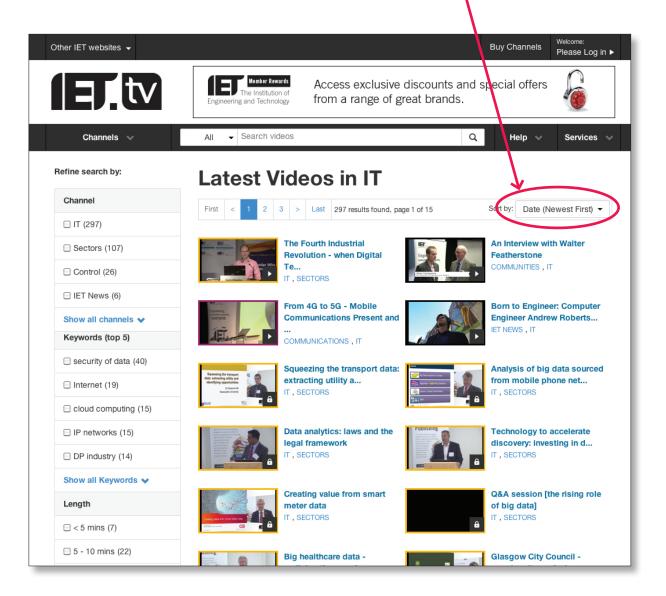
View all under the Most Popular heading for a channel page expands the page to show all the videos in the current channel sorted by their popularity (most "liked") at the top.

View all under the **Latest** heading for a channel page expands the page to show all the videos in the current channel sorted by date, with the newest at the top. See the next page for an example.

Following launch (Apr. 2015) the section marked **Forthcoming** will show information about videos that are about to go live on the site.



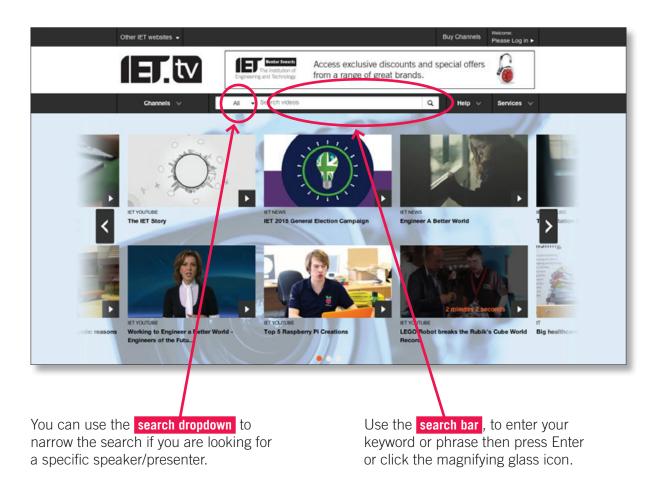
This example shows what you see when you select **View all** for the **Latest** heading in the **IT Channel page.** Note that all these video are sorted by **Date (newest first)**.





#### **Search Bar**

IET.tv has a smart search function that finds all the video content for the selected keyword, as well as suggesting related content from eBooks, journals and other online resources from the IET.



You can search for topics like **Radar**, and keywords such as **Cyber**, for events such as **CIRED** or by named speakers such as **Bill Gates**.

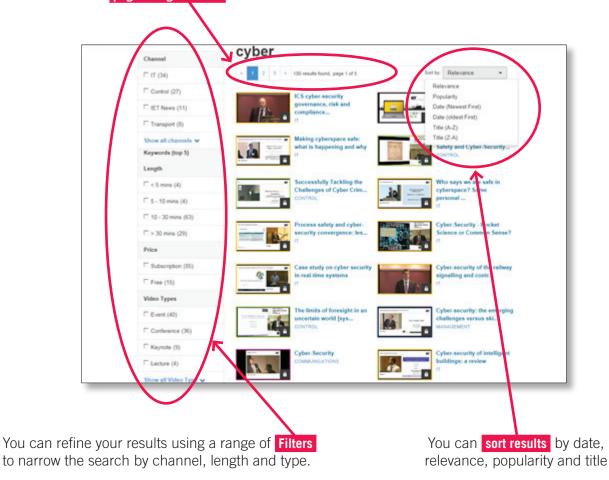
Once you enter your search term, you will go to a results screen, where you can refine your search. As an example, we have searched for the term 'cyber' (see overleaf).

You can see sample results from a range of searches, including the examples given above in **Appendix 2: sample searches**.



# **Refining Your Search**

Once you reach the results page, you can refine the search to narrow the results down, or enter a new search term. If there is more than one page of results, you can scroll through them all with the <a href="page navigation bar">page navigation bar</a>.

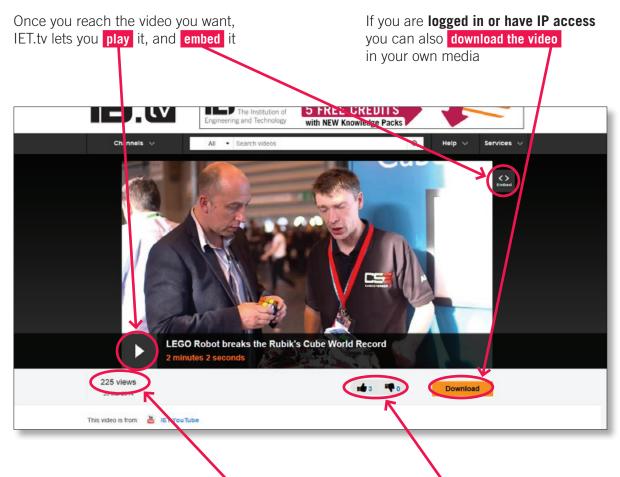


For instance, you can find conferences and events that fall under your search topic by clicking on the relevant filters.

Once you click the result that you want to watch you now have several options for what you can do with the video.



# **Viewing, Managing and Accessing Content**



This page shows how many times a video has been viewed, and how popular it is. The videos, once downloaded, can be viewed offline, allowing users to include them in presentations, research projects, training courses or lectures.

As well as providing its own great content, IET.tv guides you to related content from a variety of online sources...



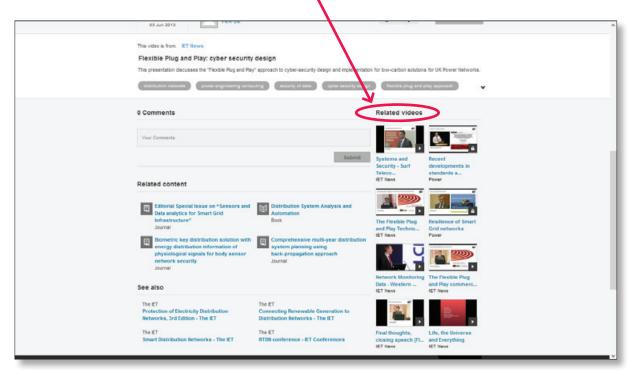
#### **Accessing Related Videos**

Start by finding a video in your area of interest. Here we have found a video from a search with 'cyber' as a keyword. Below is the top half of the screen for the video we have selected.



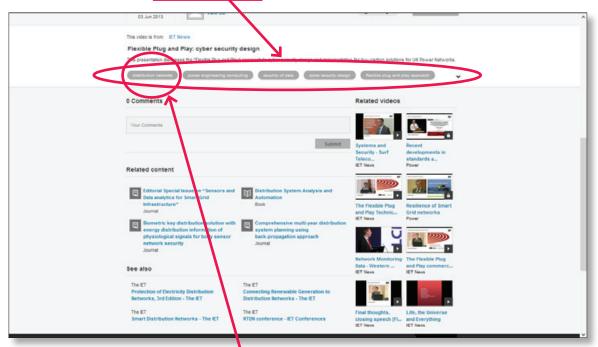
You can of course view the video here, but you can also view related videos and content. Scroll down the page until you see a screen such as the one below.

On this lower screen you can see a list of related videos, which you can select by clicking.





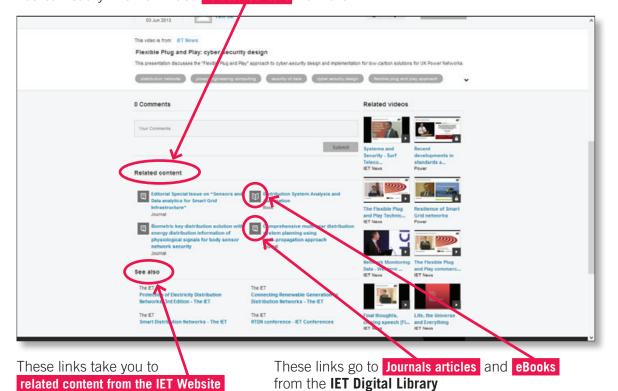




For instance, if you click on distribution networks, you go to a page listing all the IET.tv videos that have 'distribution networks' as a tag. Similarly, that video's page will have its own keywords that are also active links.

#### **Accessing Related Content**

You can easily find non-video related content from the IET.



Please note that you will need a separate IET Digital Library account to access this content. Please contact your library or recommend the IET Digital library to your organisation via <a href="https://www.theiet.org/recommend">www.theiet.org/recommend</a>.



## **Video Production Services**

IET.tv is not just a video platform. It also offers video production services: **filming**, **event webcasting and webinars**, and **editing**.

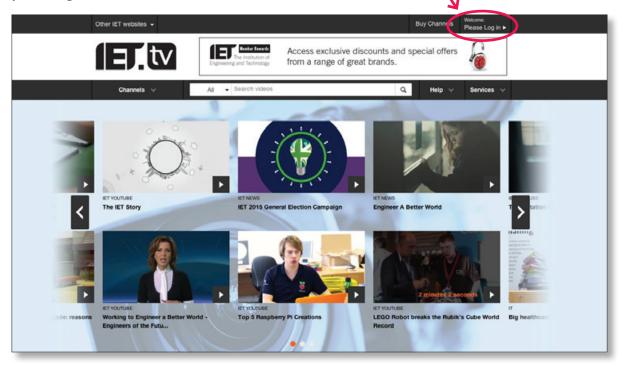
Information about this can found in the Services menu.



# **Administrator Access**

If you are an administrator for IET.tv at your organisation, you will have access to an advanced set of options, including usage statistics and access control. This section introduces some of these functions and features. To access administrator privileges, you must log in .We are also pleased to announce that IET.tv is now available for your users to log in through OpenAthens.

N.B. Your login will be created by the sales support team when obtaining a trial or purchasing access.





Once you have logged in, you will have access to the administrator options from the login dropdown menu.




This gives you access to MARC records as well as the access report dashboard and the user management function.

#### **Accessing MARC Records**

IET.tv provides MARC Records for the video content to which you have access. You can download the records as either MARC format or XML. For more information, see our **MARC records information** page from the MyIET dropdown menu at the top of the screen (shown above). Please note you will need to be logged in as an administrator to view this page.

#### **Access Report Dashboard**

With this dashboard, administrators can view usage statistics for IET.tv for their organisation.



Using the report tabs shown above, you can create a report that gives you

- Usage by a specified user (by user name\*) or usage by IP address\*
- Usage in a specified date range
- Usage by **type of activity** (e.g. download, view, play)
- Usage by **device** (e.g. desktop/mobile/tablet)
- Usage by **channel** (i.e. the channel options presented to users in the Channels dropdown menu)
- Usage by video type (i.e. free, premium or subscription)
- Usage for a specified video

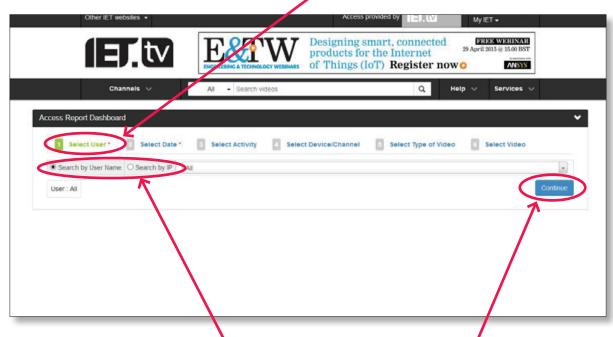
(\*Please note: Institutions that employ IP address access cannot view usage by user names; similarly institutions that employ username and password access cannot view usage by IP address.)



#### **Usage Report Example**

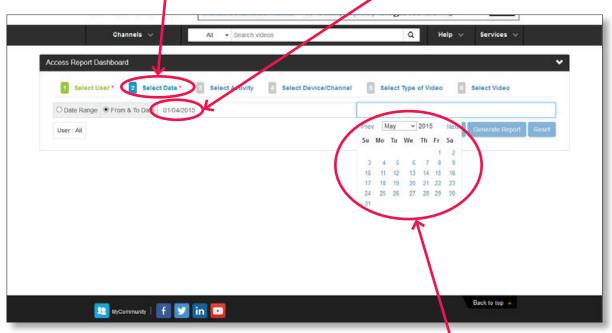
In this example, we will create a general usage report.

When you access this screen, you start in the **Select User** tab.



First, search for the User Name(s) or IP addresses that you want and click Continue to move to the next tab.

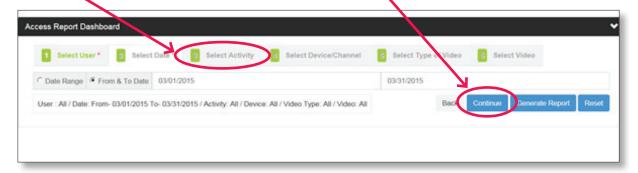
You are now on the **Select Date** tab. Select or enter a **date range**.



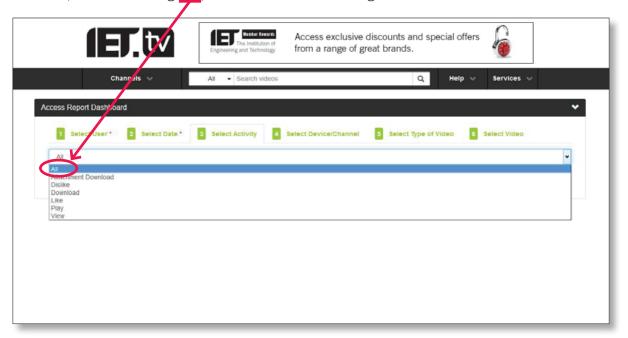
You can select start and end dates for your report by using the drop down calendars.



When you have completed your selections, click the **Continue** button again to move to the **Select Activity** tab.



In the **Select Activity** tab, choose the activity statistics you are interested in from the dropdown menu. In this case, we are selecting **All**, which is the default setting.



Once completed, click **Continue** to move across the tabs and set up the rest of the parameters according to your needs. In this example, we are using the default settings for all the other tabs.



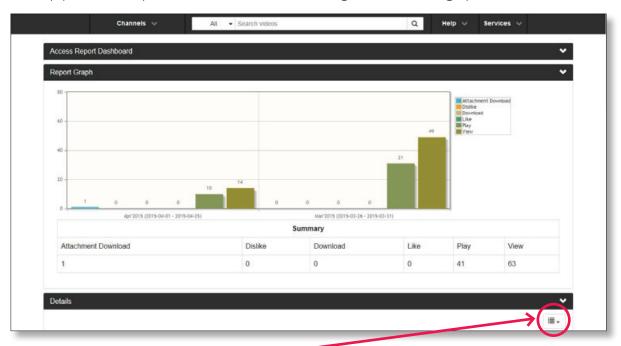
When you get to the last tab, click the **Generate Report** button.



Note that a summary of your selected parameters displays below the dropdown menu.

The **Generate Report** button creates a summary graph and table of usage data. An example of a usage report is included below.

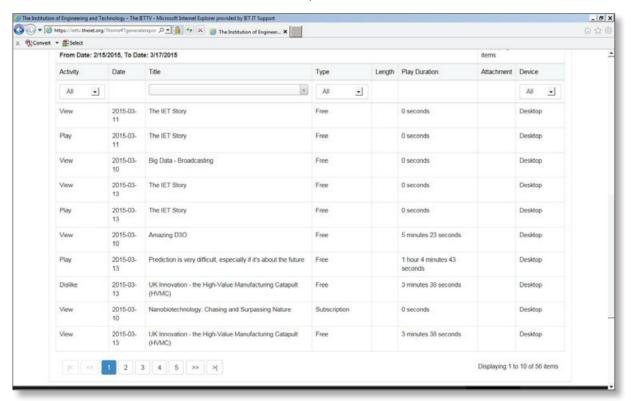
The top part of the report screen summarizes the usage statistics as a graph:



You can also download this information as a PDF, Word or Excel file.

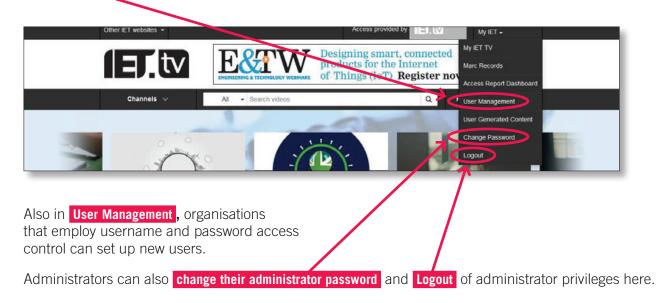


Lower down the same screen is a table of the report data:



### **User Management**

Administrators can create a maximum of 4 other administrator accounts using the **User Management** option of the administrator dropdown.

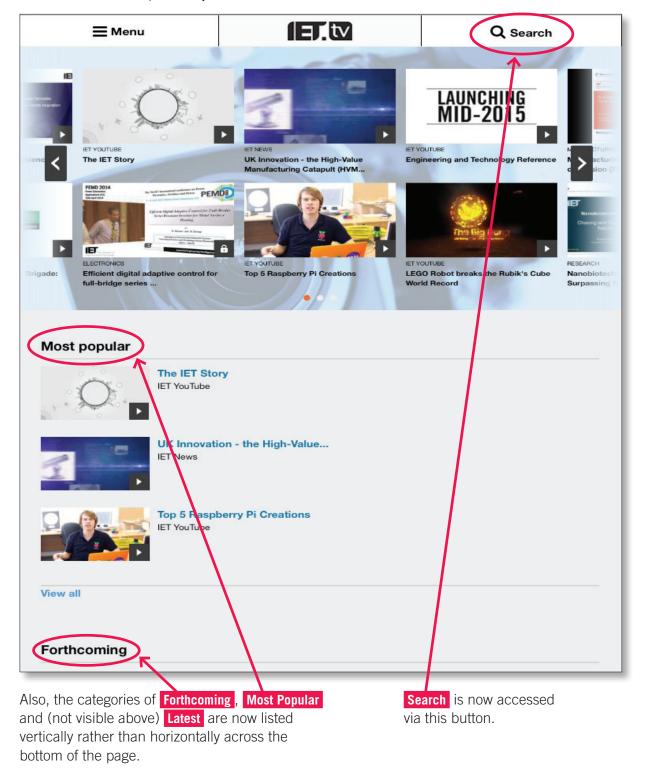




## Viewing IET.tv on a tablet or smartphone

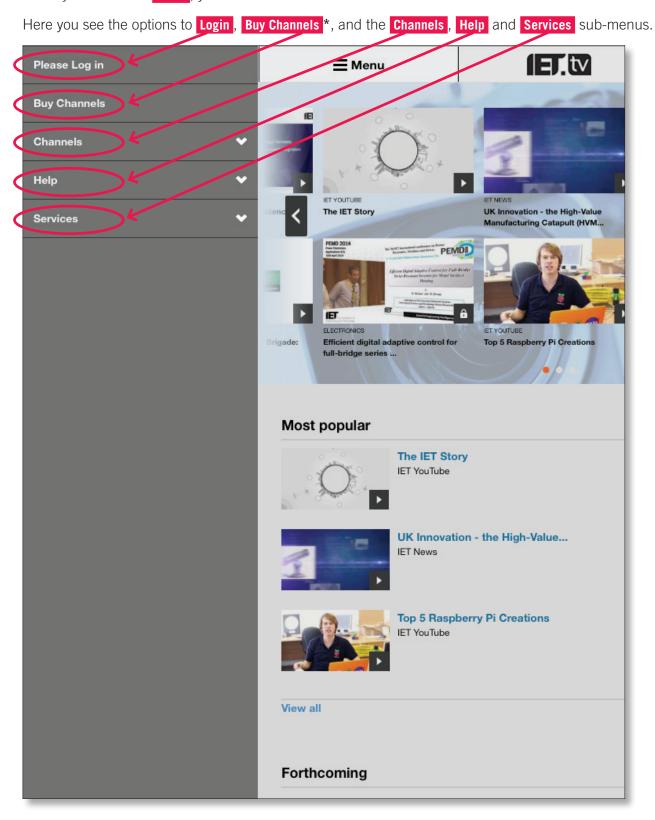
Viewing IET.tv on a tablet/smartphone in landscape will give you a view that is almost identical to the previous screenshots in this guide. On the other hand, viewing the IET.tv site in portrait changes the layout somewhat and we will cover the main differences here. Most of the navigation functions now appear in the drop down Menu.

IET.tv on a tablet/smartphone in portrait





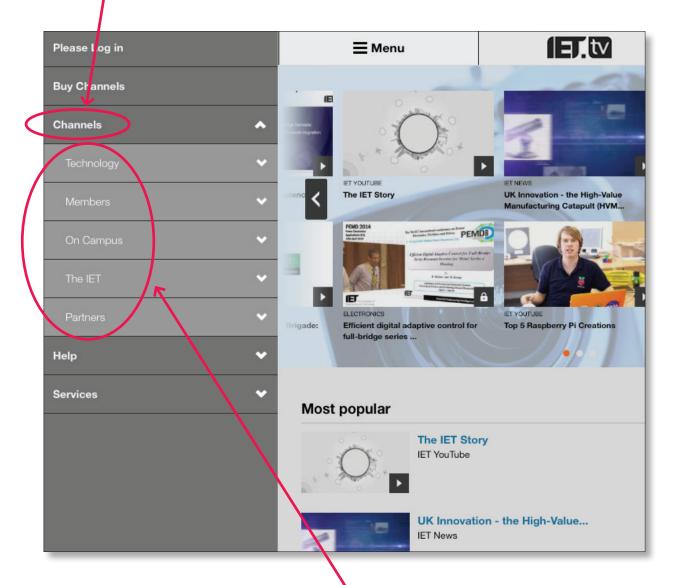
When you select the Menu, you see the screen below.



<sup>\*</sup>As before, please note that **Buy Channels** is for individual rather than institutional purchase (See page 4 for more information). **If you are an administrator please see page 21 for details of how to access admin privileges.** 



The Help and Services menus are simple and covered in the sections above
The Channels menu is slightly different and so we will now look at the options available

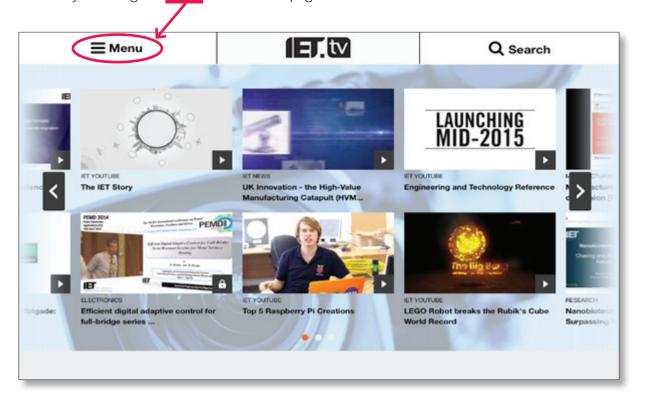


In this menu you can select the **Technology**, **Members**, **On Campus**, **The IET** and **Partners** channel categories. Selecting one of these options gives you a listing of the individual channels available within each category. For example, the **Technology** category provides links to all the subject areas (e.g. IT, Communications, Transport), which should be selected in order to view videos in that category.

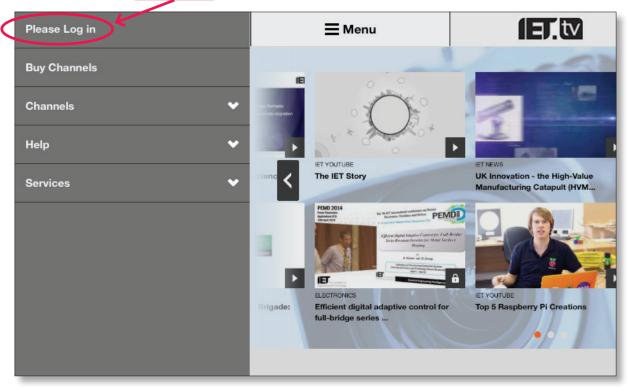


### **Administrator options**

If you are an administrator, you will need to log in to access admin privileges. You can reach the login screen by selecting the Menu on the home page.

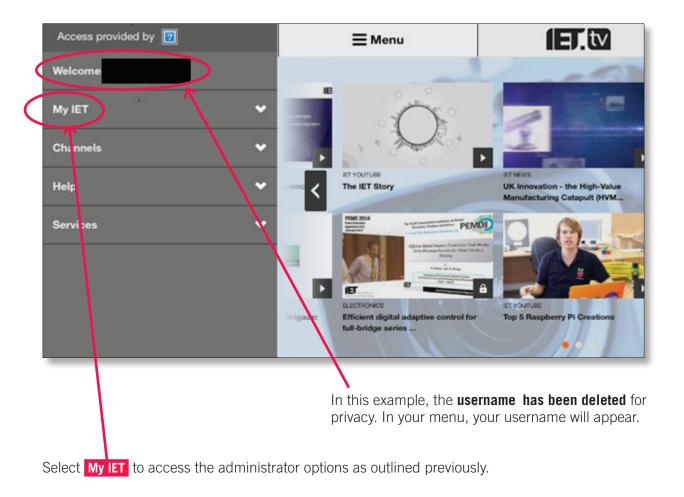


And then selecting Please log in





As an administrator, once you have logged in you will see a menu similar to the following:





# Appendix 1 – channels available

The video channels available to view in IET.tv are:

# 9 specialist channels covering a wide range of engineering and technology subjects:

- communication
- manufacturing
- control
- transport
- electronics
- power
- IT
- healthcare
- management

# 6 free-to-view channels covering:

- News from the IET
- Research seminars
- Corporate presentations and showcases
- IBC (International Broadcasting Convention) partner channel
- National Instruments partner channel
- IET's *Inspec* bibliographic database

# **Appendix 2 – sample searches**

Example Search	Sample results
Radar	<ul> <li>Solid state 94 GHZ Doppler radar for meteorology</li> <li>An example from the Radar 2012 conference</li> <li>Paradigm Shift in Defence &amp; Security Innovations</li> </ul>
Biomedical	<ul> <li>Biosignal Processing and analysis</li> <li>Implantable devices for anti-cancer therapy</li> <li>The World Health Organisation's template for technical specifications of priority medical devices</li> </ul>
Renewable Energy	<ul> <li>Integrating Renewable Energy to the Grid</li> <li>Swansea Bay tidal lagoon – a blueprint for a new kind of energy infrastructure</li> <li>New Electrical Machines for Renewable Energy Generation</li> </ul>
Wireless Sensors	<ul> <li>The Tactile Internet - IoT, 5G and Cloud on steroids</li> <li>A new IEC standard for wireless harvesting sensing and control systems</li> <li>Sensors in cyber-physical emergency systems</li> </ul>
Cyber	<ul> <li>The Critical Border Cyber Defense Infrastructure of the EU</li> <li>Cyber-security: the emerging challenges versus skills shortage</li> <li>Innovative Platform Based Design for Cyber Physical Systems</li> </ul>
CIRED	<ul> <li>Smart distribution grids in Europe and beyond</li> <li>Electricity distribution as an enabler and consumer's market role for solving the climate crisis by converting to a sustainable energy system</li> <li>The Life and Work of Nikola Tesla</li> </ul>
Bill Gates	<ul><li>Plenary Address 2 [Bill Gates]</li><li>Bill Gates talks about the Global Grand Challenges for Engineers</li></ul>



## **Contact Details and Technical Support**

If you require further information or are experiencing technical problems, please email info@iet.tv in the first instance. For other queries, including purchase and trials, please contact your local representative as follows:

#### **Europe, Middle East and Africa**

**IET** 

Michael Faraday House Six Hills Way Stevenage Herts, SG1 2AY United Kingdom

**T:** +44 (0)1438 767328 **F:** +44 (0)1438 767339 E: emea.sales@theiet.org

#### **The Americas**

IET USA Inc 379 Thornall Street Edison, NJ 08837 USA

**T:** +1(732) 321 5575

T: +1(866) 906 5900 Help Desk

(US and Canada) **F:** +1(732) 321 5702 E: ietusa@theiet.org

#### **Asia Pacific**

IET Asia Pacific Office 4412-4413 Cosco Tower 183 Queen's Road Central Hong Kong

**T:** +852 2778 1611

T: +852 2521 2144 Help Desk

**F:** +852 2778 1711 E: salesAP@theiet.org

Worldwide technical support available: info@iet.tv

#### About the IET

The IET is Europe's largest professional body of engineers with almost 160,000 members in 127 countries. It offers a range of services and resources to the engineering community including an extensive publishing programme. For the research community, the IET publishes a portfolio of research, letters and open access journals and over 400 eBooks; all located within the dynamic and market-leading IET Digital Library. IET Inspec, a highly respected A&I database with c. 15 million abstracts from a range of international publishers and IET.tv, the world's largest online archive of engineering and technology video content are also available to support and develop engineering excellence.

The Institution of Engineering and Technology is registered as a Charity in England & Wales (no. 211014) and Scotland (no. SC038698). IET, Michael Faraday House, Six Hills Way, Stevenage, Hertfordshire, SG1 2AY. UK.